ERA Update

June 6, 2022










YTD - \$5,571,455

Unique Households - 1,503

Average Assistance Amount - \$3,647

First Time Assistance

Yes - 58% / No - 42%



ERA Application Details

YTD - 3,199

Avg per week - 145


Past 6 weeks - 27% increase

ERA Details by Type

Rental Arrears - \$2,923,008

Forward Rent - \$2,119,028

Utilities Arrears - \$529,418



ERA Details by Gender

HEAD OF HOUSEHOLD

Male - 24%


Female - 75%

ERA Outreach

- Hired full-time ERAP Outreach Coordinator
 - Landlord / Property Managertargeted outreach
 - Churches
 - **Businesses & Civic Clubs**
 - Advertising on buses and billboards in high-need areas
 - Community Resource Fairs
 - Social media and electronic outreach



- Jackson County ERA Case Manager presence in Kansas City and Independence Jackson County Courthouses
 - 202 Court eviction cases settled
 - \$1,441,388 funds spent



Next Steps

Potential extension of ERA 1 spending