# JACKSON COUNTY LEGISLATURE COVID UPDATE

October 25, 2021



JACKSON COUNTY HEALTH DEPARTMENT





## COVID-19 TRENDS



JACKSON COUNTY HEALTH DEPARTMENT

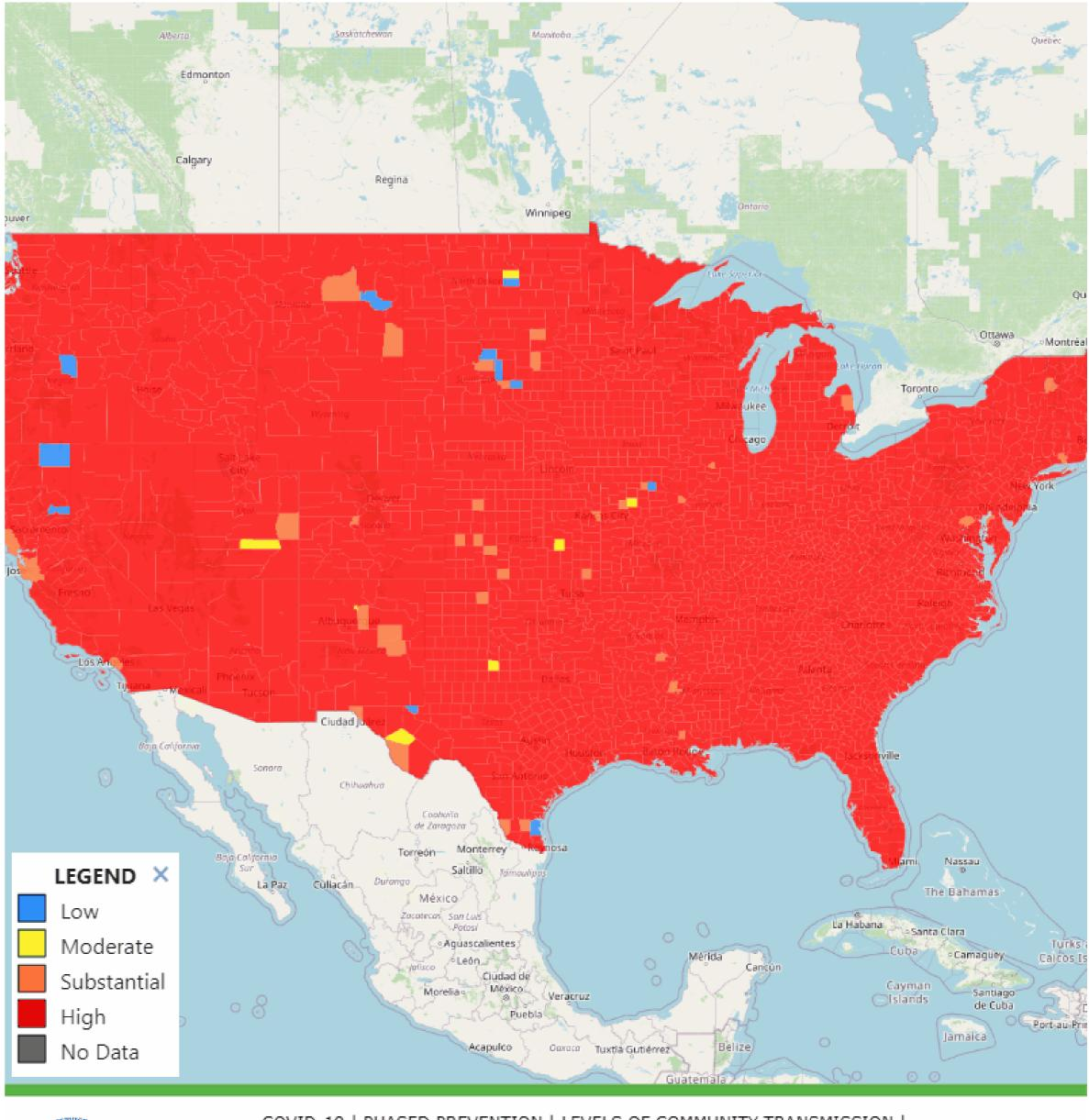


### National Data

- Jackson County and the surrounding counties in Missouri and Kansas, except for Platte County & Clay County, Missouri, are classified as "high transmission" areas according to the CDC.
- Platte County & Clay County are currently experiencing "substantial transmission" levels.

Source: https://covid.cdc.gov/covid-data-tracker/#county-view Data Accessed: October 22, 2021







COVID-19 | PHASED PREVENTION | LEVELS OF COMMUNITY TRANSMISSION | ALL COUNTIES | 09/23/2021



### **State Data**

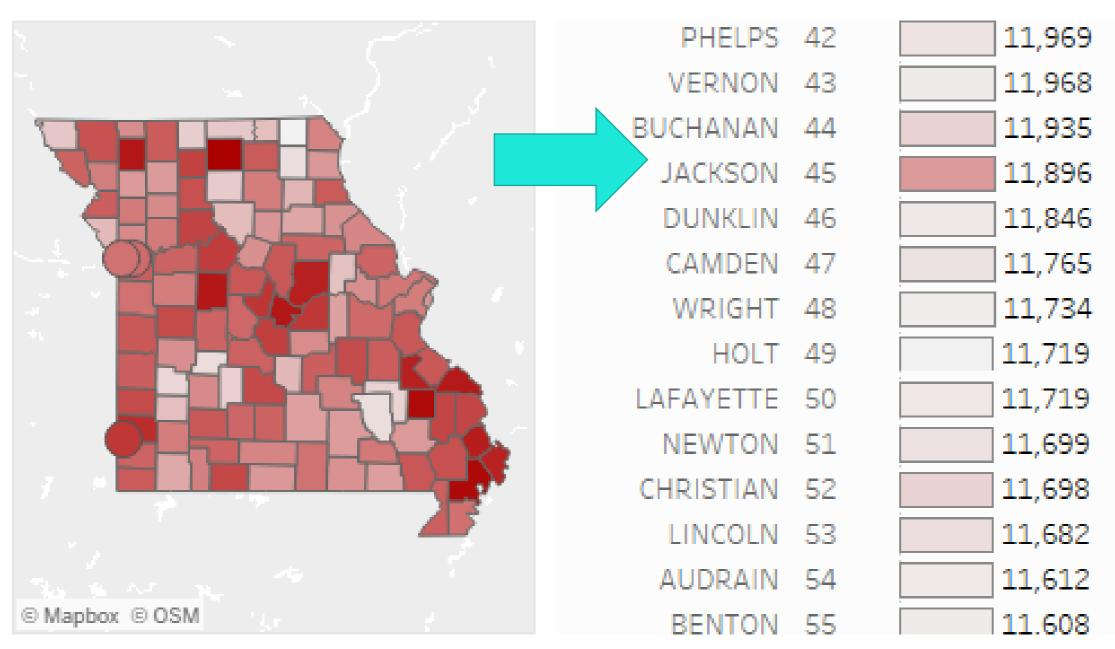
#### Maps Using PCR/Genomic Sequencing Metrics

#### Cases by Jurisdiction to Date

Colored by Per 100k

#### Sorted by Cases (Per 100k)

Colored by Total Volume



As of October 22, 2021: https://health.mo.gov/living/healthcondiseases/communicable/novel-coronavirus/data/public-health/county.php

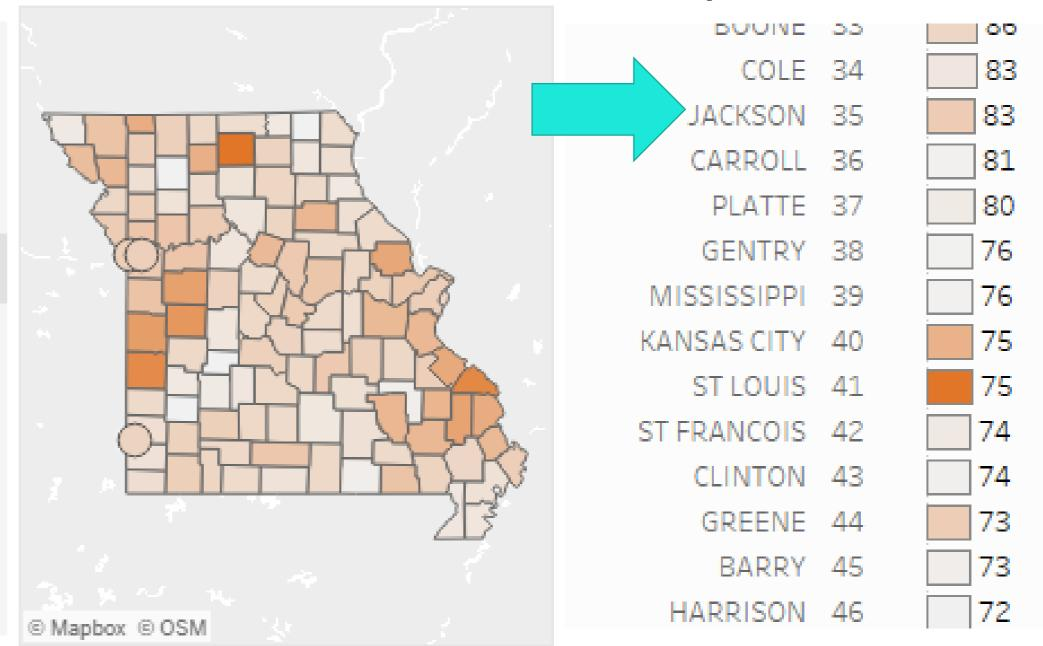


#### Past 7 Days: Cases by Juris.


Colored by Per 100k

#### Sorted by Cases (Per 100k)

Colored by Total Volume







#### CASES

#### Confirmed Cases: 31,183

7-Day Average	Daily New Cases	COV 300
Week	Average	
Week 9/12	77.57	250
Week 9/19	61.86	
Week 9/26	66.43	200
Week 10/3	57.86	Cases
Week 10/10*	41.71	Number of Cases
7-Day Case R	ate per 100,000	100
Week	<b>Case Rate</b>	
Week 9/12	199.99	50
Week 9/19	159.47	
Week 9/26	171.26	
Week 10/3	149.16	31212020 41212020 51212020 61212020 71212020
Week 10/10*	107.54	
		-

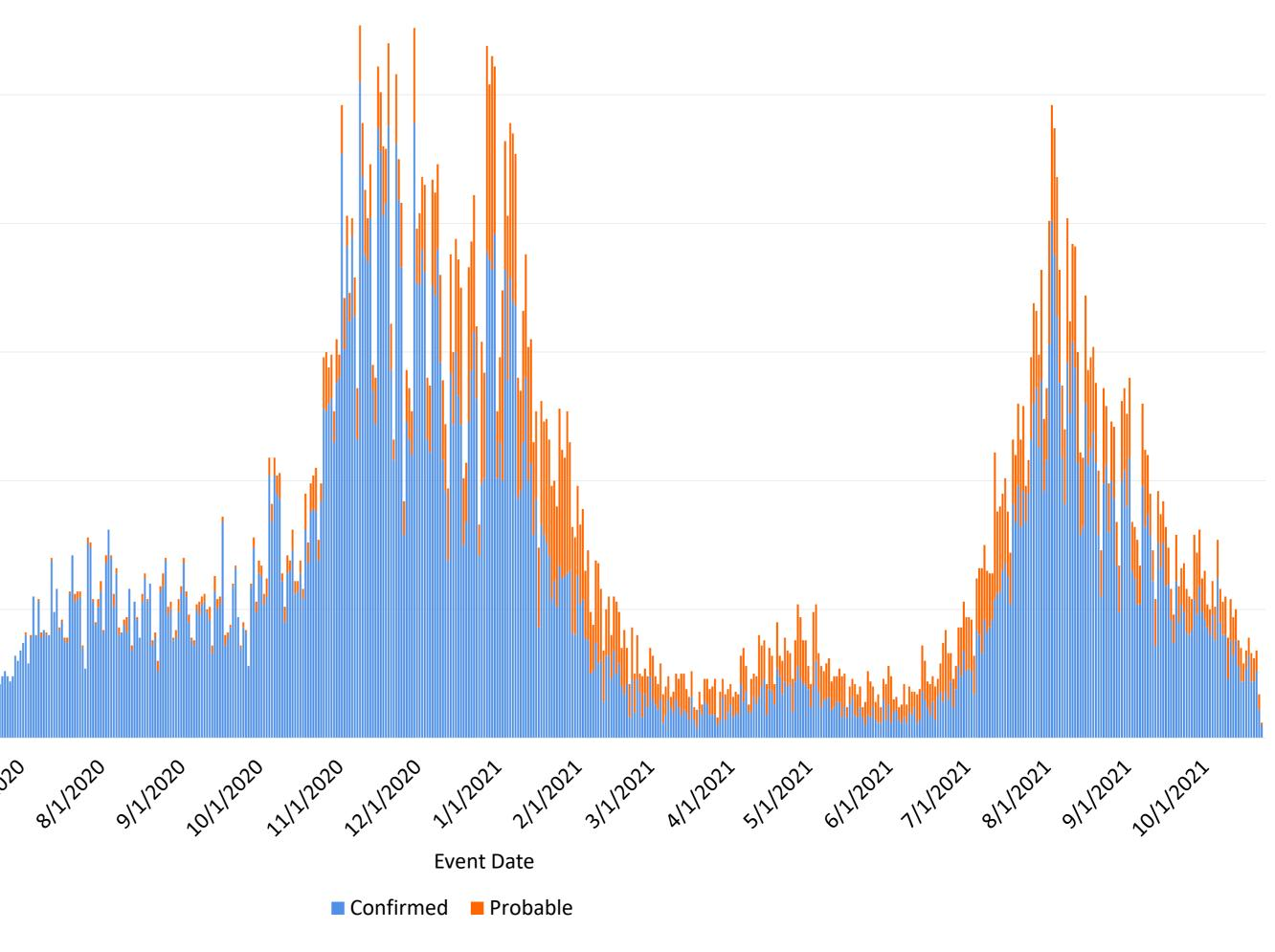


JACKSON COUNTY HEALTH DEPARTMENT

\*still receiving data and case reports – value incomplete.

#### Probable Cases: 8,586



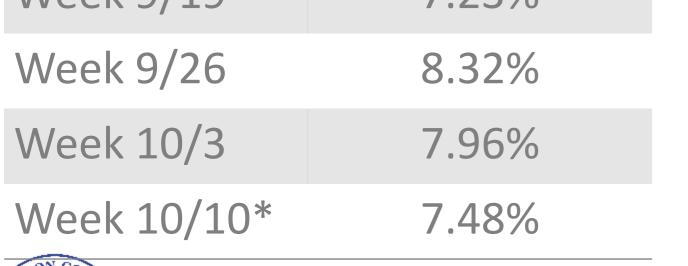


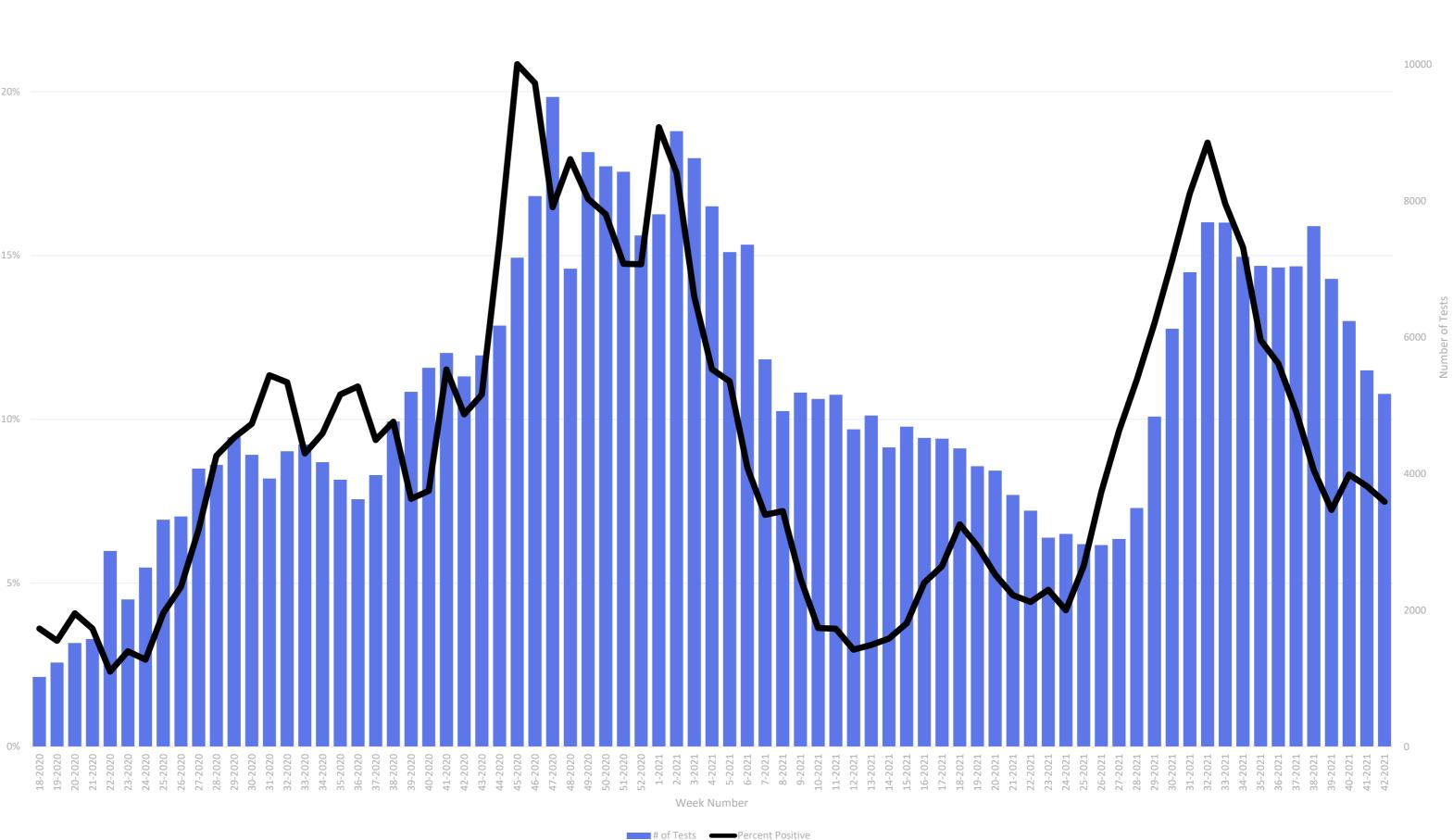
@JacksonCountyHD



### **PERCENT POSITIVE**

25% Percent Po	# Tests Per Week		
	<u>Count</u>	Week	
	7,629	Week 9/12	
20%	6,858	Week 9/19	
	6,241	Week 9/26	
15%	5,517	Week 10/3	
Percent Positive	5,173	Week 10/10*	
10%	Percent Positive		
	Count	Week	
5%	8.45%	Week 9/12	
$\sim$	7.23%	Week 9/19	
	8.32%	Week 9/26	







JACKSON COUNTY HEALTH DEPARTMENT

\*still receiving data and case reports – value incomplete.

@JacksonCountyHD



12000



### **CDC Criteria- Level of Community Transmission**

Indicator	Low Transmission (Blue)	Moderate Transmission (Yellow)	Substantial Transmission (Orange)	High Transmission (Red)
Total new cases per 100,000 persons in the past 7 days	0-9.99	10-49.99	50-99.99	>100
Percentage of NAATs that are positive during the past 7 days	0-4.99%	5-7.99%	8-9.99%	>10.0%

Data Source	New Cases per 100,000	<b>Percent Positivity</b>	Level of Transmission	Comment:
CDC	132	7.47%	High	Includes all of Jackson County
DHSS	83	7%	Substantial	Only includes PCR Results
JACOHD	103	7.15%	High	Includes PCR & Antigen Results

CDC Guidance for areas in High or Substantial Levels of Community Transmission: Everyone in **Jackson County, Missouri** should wear a mask in public, indoor settings.

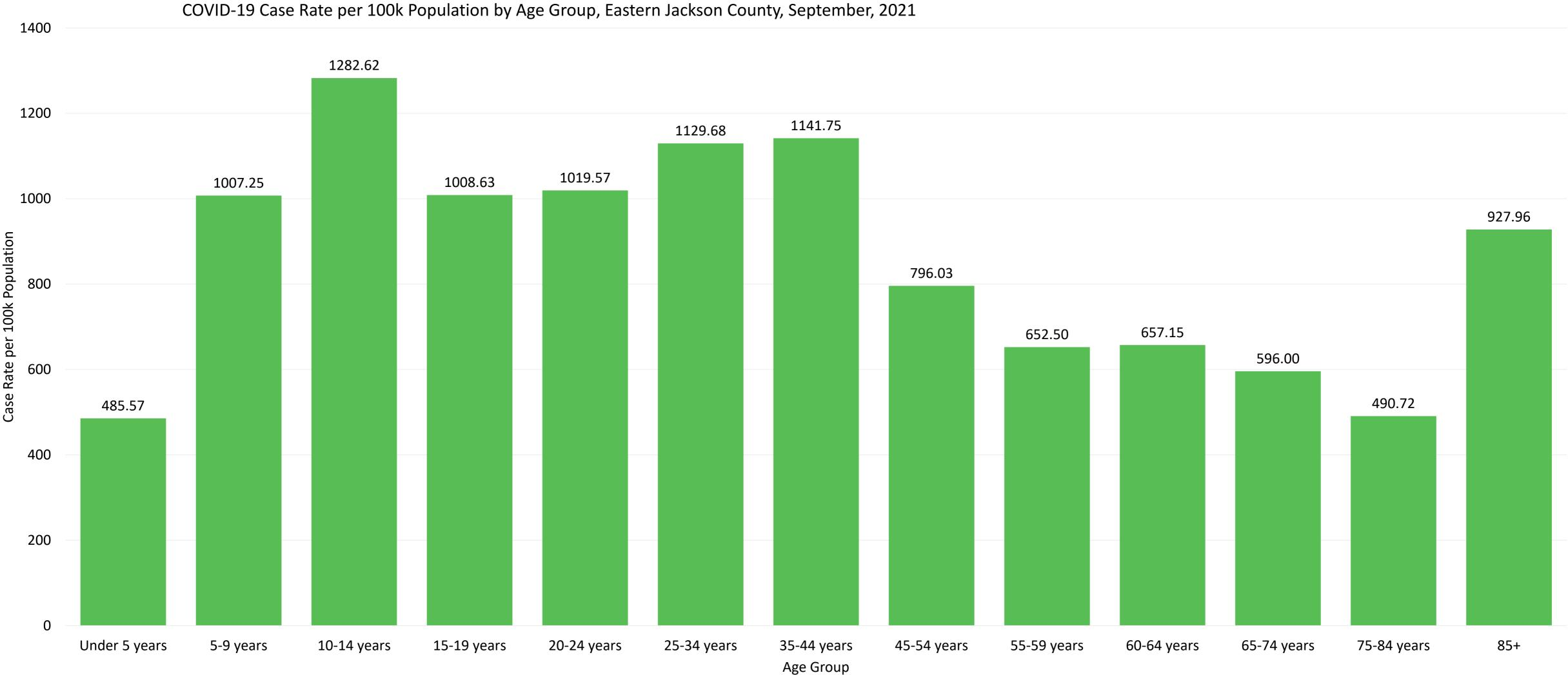


Data Accessed: October 22, 2021





### MONTHLY CASE RATES BY AGE GROUP, SEPTEMBER

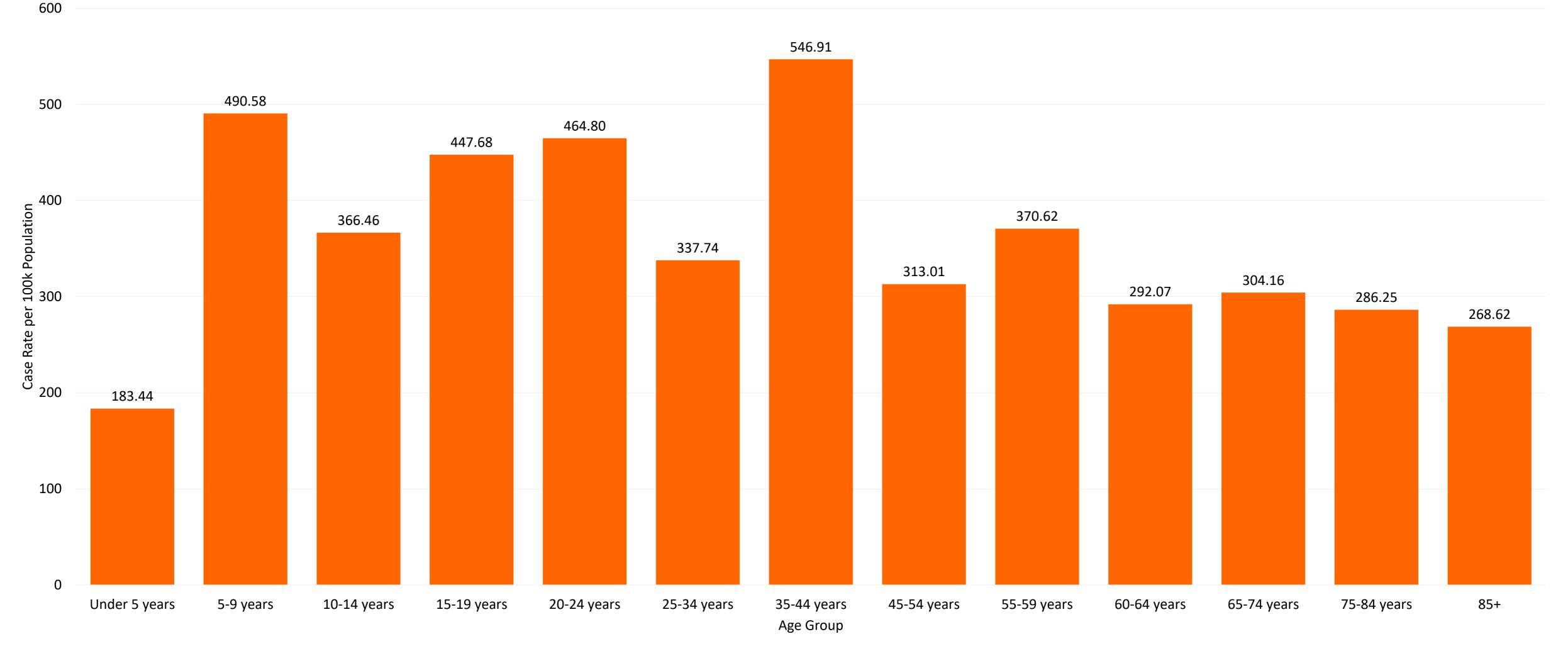






### MONTHLY CASE RATE BY AGE GROUP, OCTOBER

COVID-19 Case Rate per 100k Population by Age Group, Eastern Jackson County, October, 2021







### VACCINATIONS

- The 25-34 age group had the highest gain in vaccine initiation.
- The 25-34 age group has the lowest vaccination completion percentage of all fully eligible age groups. This group continuously maintains among the highest case rates as well.
- As a population, vaccination rates are inadequate.



#### **Total Vaccinated (TOTAL POP)** % Initiated 53.23% % Completed 47.26%

Total Vaccinated (ELIGIBLE)			
% Initiated	65.35%		
% Completed	58.03%		



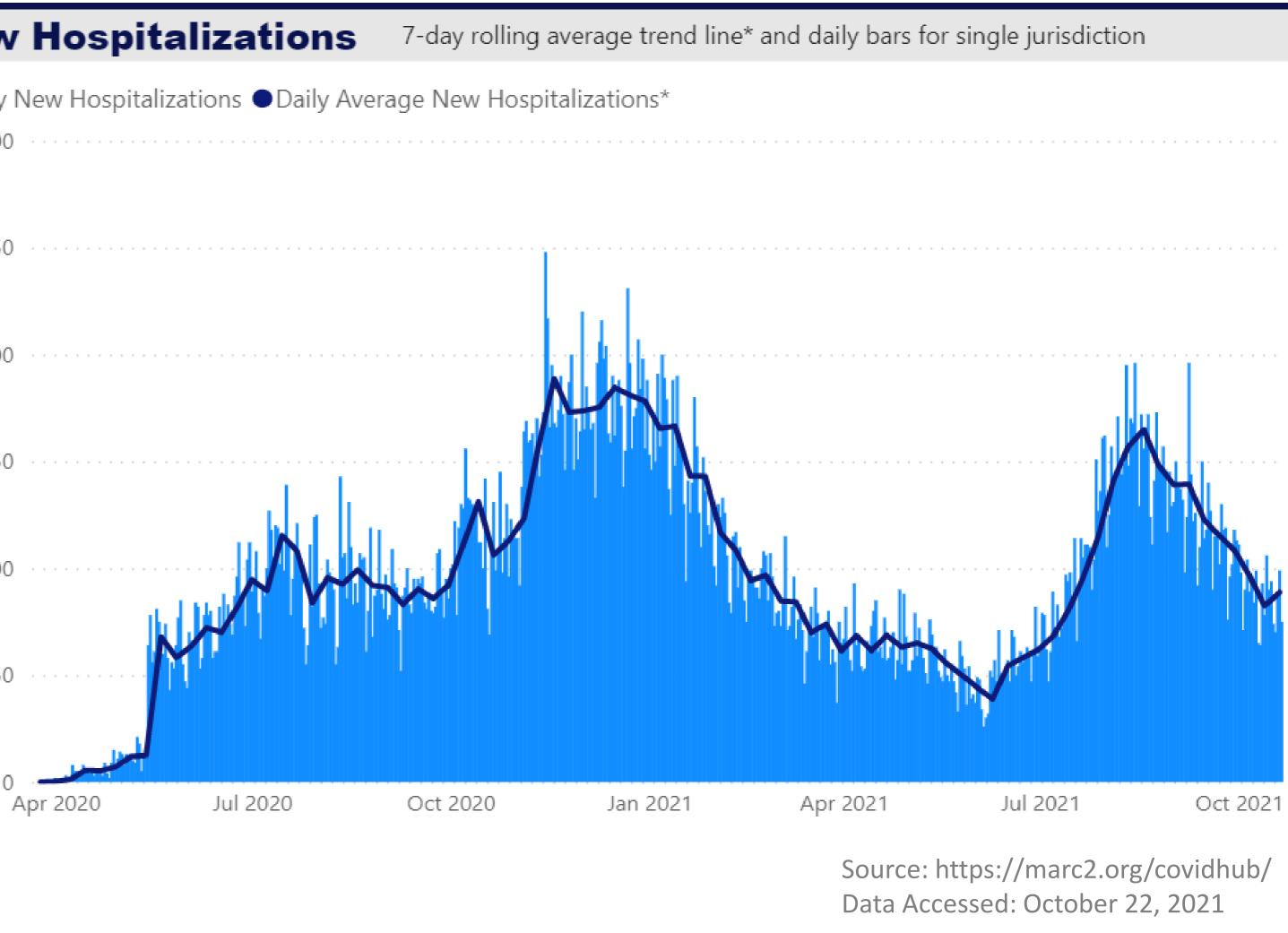


### **STRAIN ON THE HEALTH CARE SYSTEM**

- Daily Average of New Hospitalizations for the MARC region declined, from 102 daily new hospitalizations on 9/24 to 75 on 10/22.
- Per the HCC Metro Report on October 18,  $\bullet$ 2021, 9 of 26 (34.6%) hospitals reported an anticipated shortage in staffing in the next week. This is an increase from the previous week at 8 of 27 (29.6%) (10/8/21).
- While Daily New COVID Hospitalizations are ulletdecreasing, other factors such as acuity, length of staff, lack of staff, and overall patient admission arte continue to strain hospital operational/staffed capacity (especially ICUs)

N	e	N	/	н	C
	Da	ilv	N	ργ	/ H

	250	
alizations	200	
w Hospita	150	
Daily Ne	100	
	50	







## Mitigating the Current Trend



JACKSON COUNTY HEALTH DEPARTMENT



## **Community Mitigation Strategies**

"As communities adjust mitigation strategies, they should ensure that the healthcare system capacity will not be exceeded. Communities need to assure <u>healthcare</u> <u>systems</u> have adequate staffing, a surplus of <u>inpatient</u> <u>and ICU beds</u>, and critical medical equipment and supplies such as <u>PPE</u>."

- Vaccination
- Testing
- Contact Tracing
- Isolation & Quarantine
- Social Distancing & Gathering Limits
- Mask Wearing
- Healthy Behaviors (Hygiene)







## RECOMMENDATIONS

In-line with CDC guidance, the Jackson **County Health Department continues to** support wearing a mask, regardless of vaccination status, in all indoor places within Eastern Jackson County. This continued action provides relief to local hospitals and continues to decrease the "high/substantial" transmission in Jackson County.



