## JACKSON COUNTY LEGISLATURE COMMUNICABLE DISEASE UPDATE

December 2022





# COVID-19 TRENDS

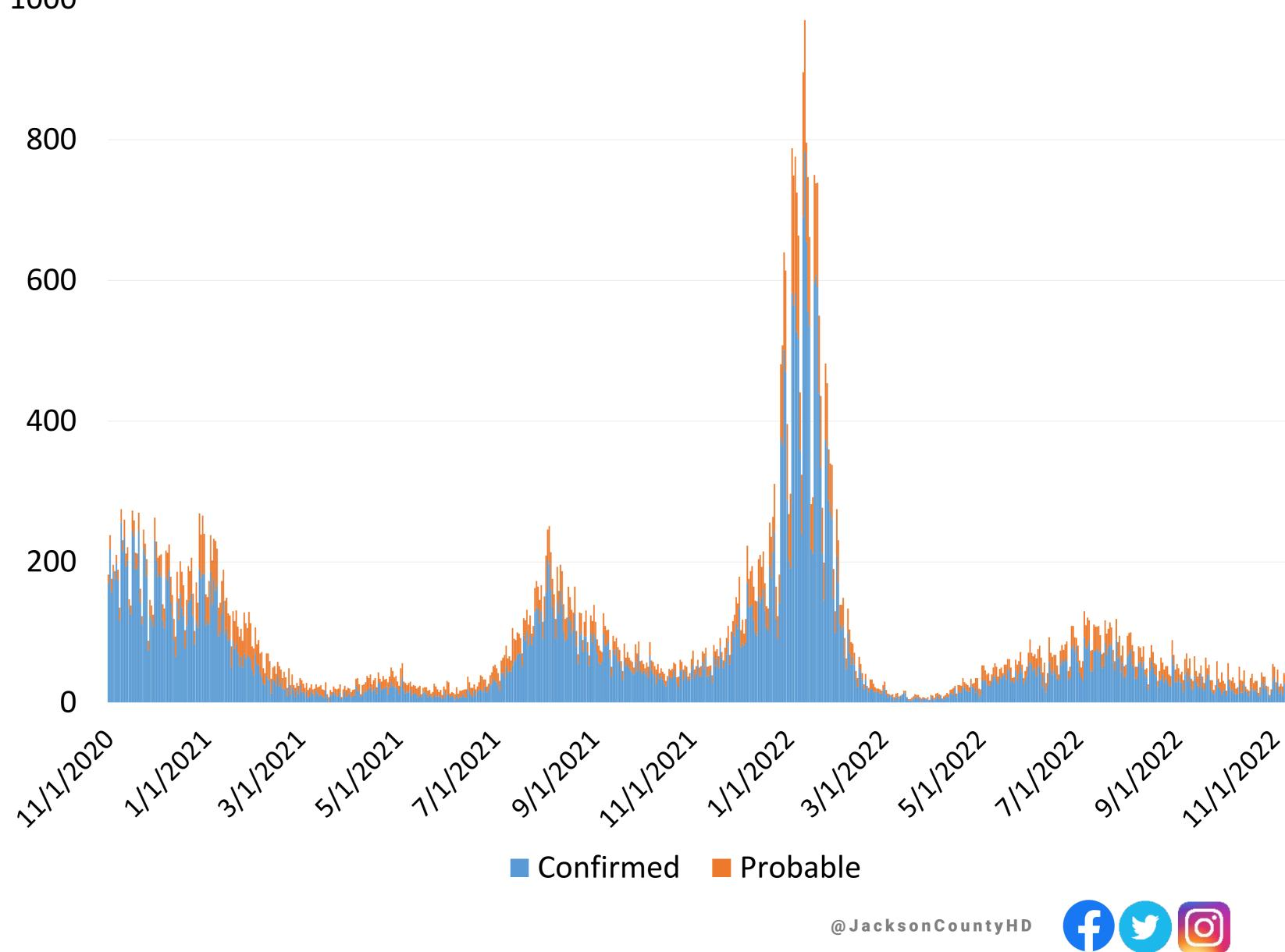




7-Day Case R	ate per 100,000	-
Week	Case Rate	800
Week 10/30	92.44	
Week 11/6	83.24	600
Week 11/13	80.66	000
Week 11/20	90.60	
		400
% Change in C rate compared earlier: <b>+24.8</b> 7	d to 4 weeks	200

\*still receiving data and case reports – value is incomplete.

At-home tests not included in case counts.



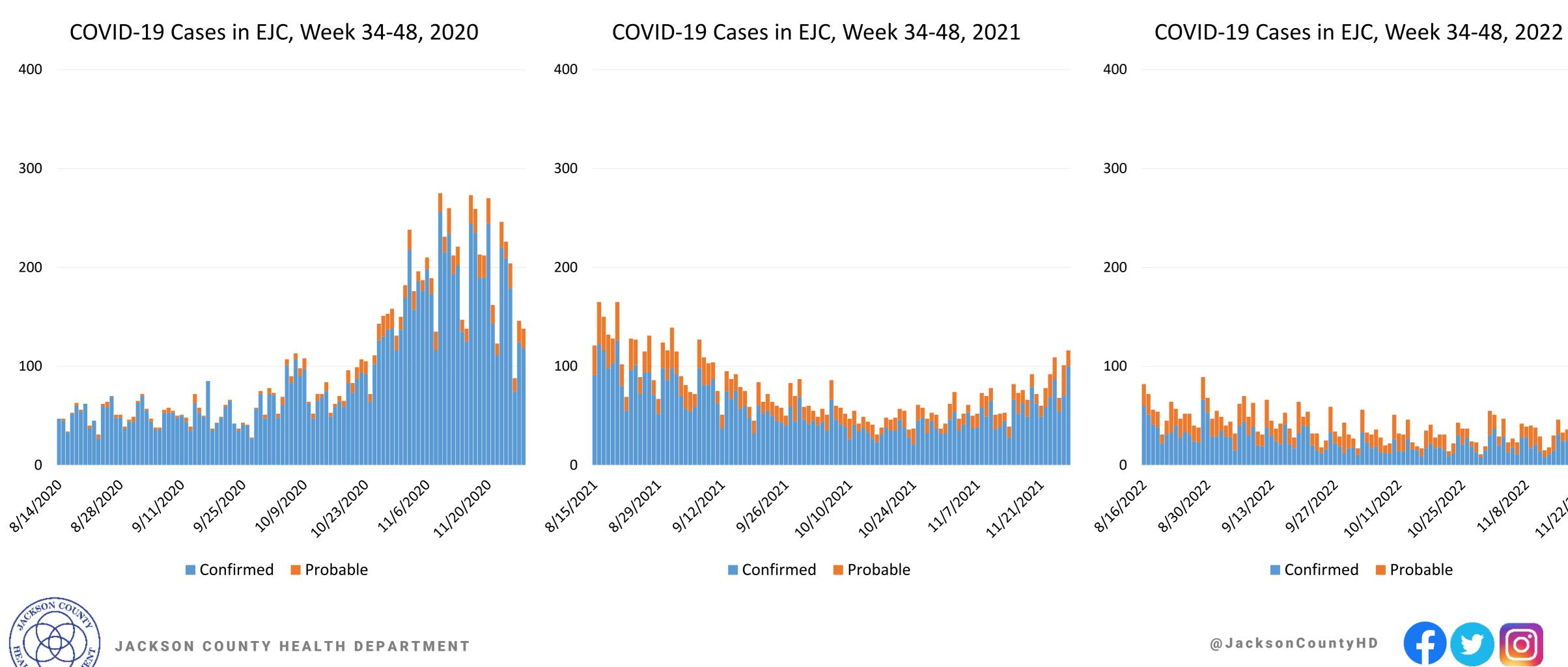


JACKSON COUNTY HEALTH DEPARTMENT

### **COVID-19 Cases in EJC, Nov. 2020 – Dec. 2022**



### COVID-19 CASE TRENDS



### 

### 



### **COVID-19 - CASE TRENDS BY AGE GROUP**

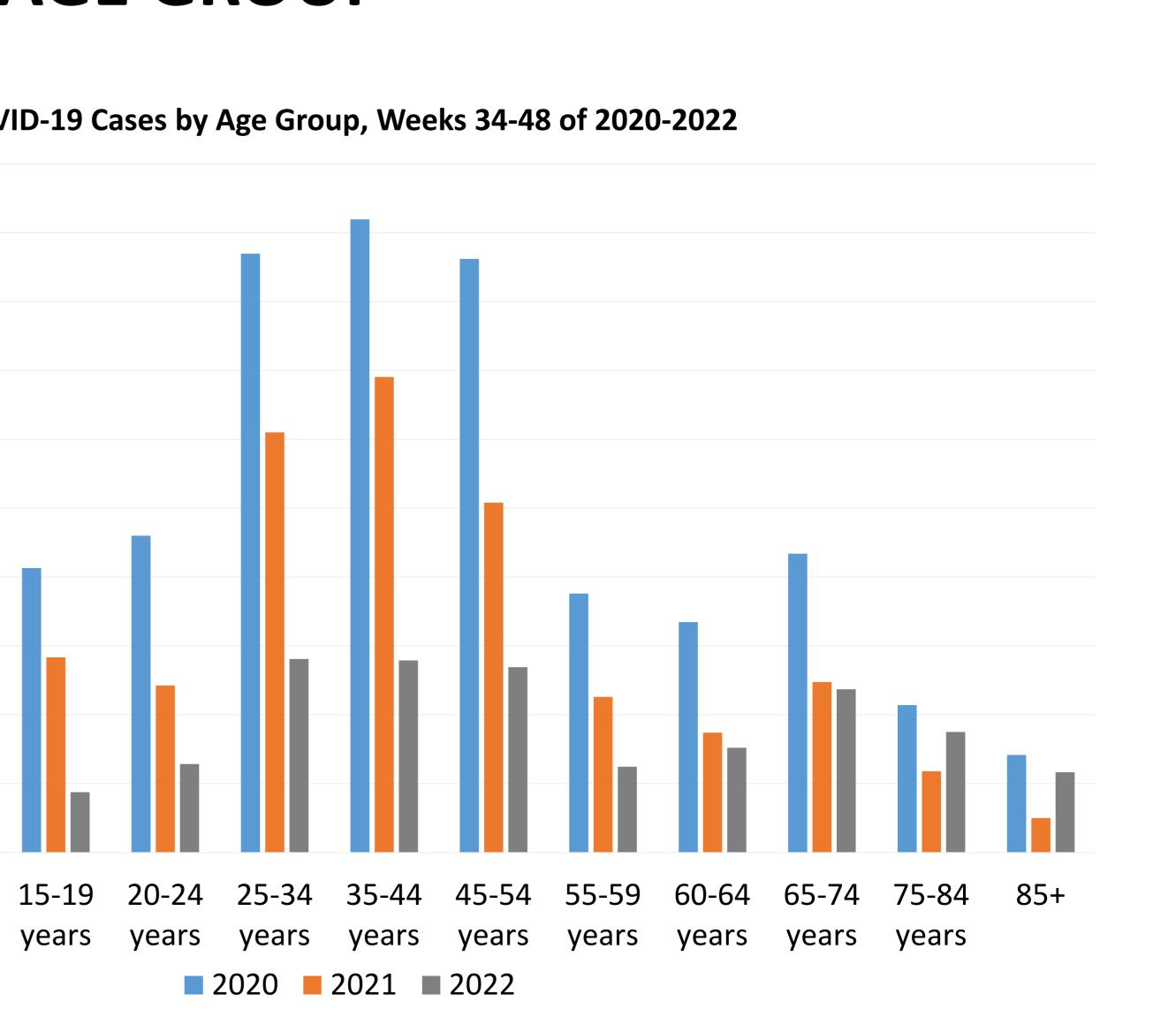
•	2022 cases between
	August-November have
	been lower than 2020-
	2021 cases in almost all
	age categories.

Time Range: 8/14/22-• 11/26/22

2000			
1800			
1600			
1400			
1200			
1000			
800			
600			
400			
200			
0			
	Under 5	5-9	10-14
	years	years	years



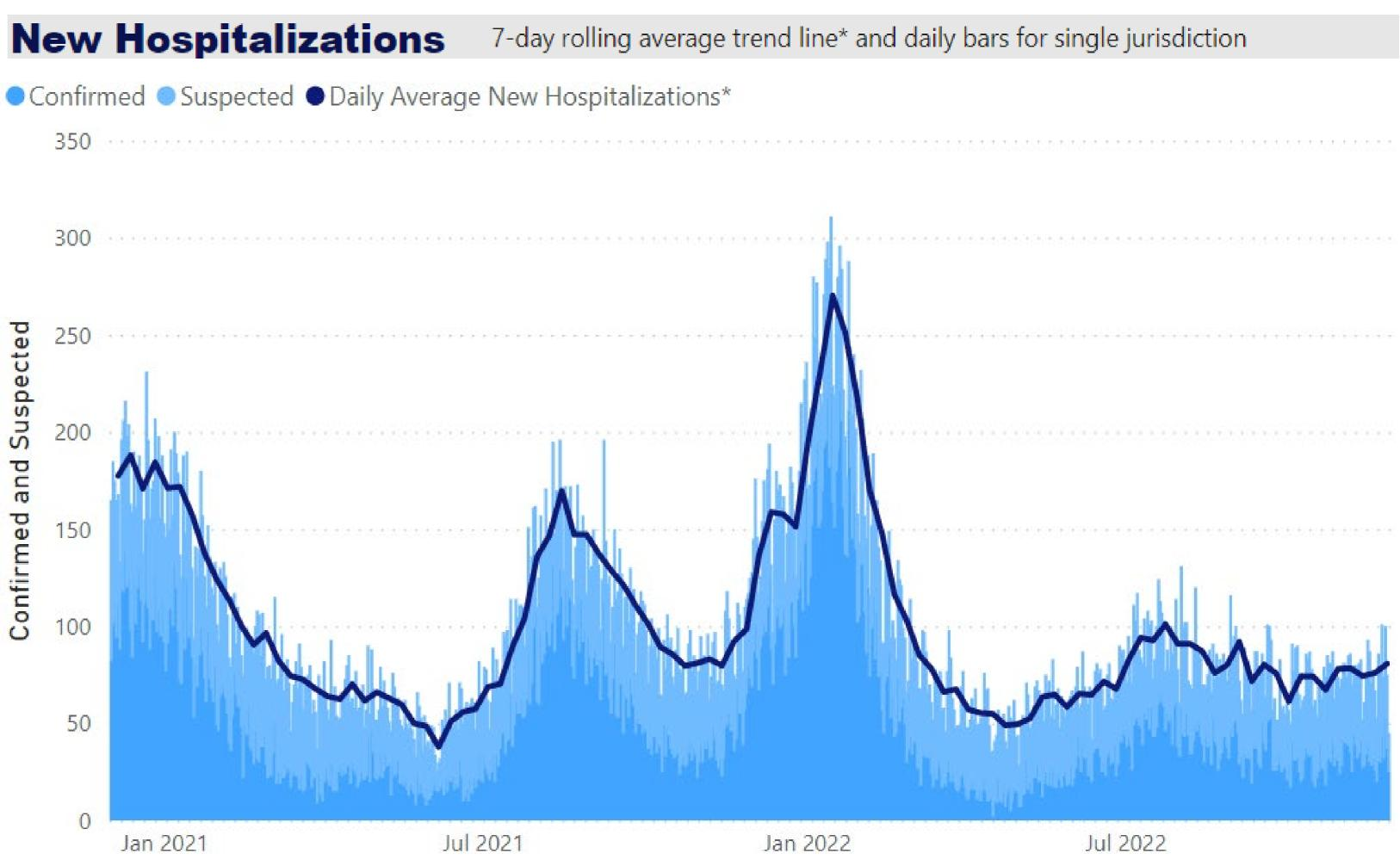
COVID-19 Cases by Age Group, Weeks 34-48 of 2020-2022





### **COVID-19 - HOSPITALIZATIONS**

- Daily Average of New Hospitalizations for the MARC region has seen a 6.2% increase since the previous week, with 81 daily new hospitalizations on 11/27.
- 23 of 27 hospitals reported hospitalization data for the 11/27 figure.



Source: https://marc2.org/covidhub/ Data Accessed: December 1<sup>st</sup>, 2022

@JacksonCountyHD



### **CDC Criteria – Level of Community Transmission**

New Cases per 100k population in the last 7 days	Indicator	Low	Medium	High
	New COVID-19 admissions per 100,000 population (7-day total)	< 10.0	10.0-19.9	≥ 20.0
< 200 Cases	Percent of staffed inpatient beds in use by COVID- 19 patients (7-day average)	< 10.0%	10.0-14.9%	≥ 15.0%
> 200 00000	New COVID-19 admissions per 100,000 population (7-day total)	N/A	< 10.0	≥ 10.0
≥ 200 cases	Percent of staffed inpatient beds in use by COVID- 19 patients (7-day average)	N/A	< 10.0%	≥ 10.0%

Date of	Weekly Case	New COVID-19 Hospital	Level of	Comment:
Data Pull	rate per 100k	Admissions per 100k	Transmission	
11/27/22	107.54	9.2	Low	Includes all of Jackson County



Data Accessed: December 1, 2022





### **CDC Recommendations – LOW Rating**

- Stay up to date with COVID-19 vaccines and boosters
- Maintain improved ventilation throughout indoor spaces when possible
  - Wear a mask on public transportation
- exposed to COVID-19 or have symptoms of COVID-19

- additional preventative actions such as
  - Wear a mask or respirator indoors in public
  - Have a plan for rapid testing if needed (e.g., having home tests or access to testing)
  - Treatments like oral antivirals, PrEP, and monoclonal antibodies



• Follow CDC recommendations for isolation and after exposures, including getting tested if you are

People with symptoms, a positive test, or exposure to someone with COVID-19 should wear a mask You my choose to wear a mask at any time as an addition precaution to protect yourself and others If you are immunocompromised or high risk for severe disease, talk with a healthcare provider about





# Influenza TRENDS





### **INFLUENZA – EJC**

- **2020-2021** cases are not included since there  $\bullet$ were **42 cases** during the flu season due to COVID-19 lockdowns and isolations.
- Influenza cases are highest between the ages of • 5 to 50 for both years.
- Influenza cases occurred earlier, and in greater numbers, in 2022-2023 compared to 2021-2022.



3000 2500 2000 2000 1500 1500 U 1000 500 0 2-4 yrs 5-14 yrs 15-24 yrs 25-49 yrs 50-64 yrs 65+ yrs 0-1 yrs Total Age Groups 2021-2022 2022-2023 Flu by Week in Eastern Jackson County 1200 1000 800 **Case Count** 600 400 200 0 34 35 36 37 38 39 40 41 42 43 44 45 46 47 48 49 50 Week of the Year -2022-2023 -2021-2022

@JacksonCountyHD



Flu by Age in Eastern Jackson County



## RSV TRENDS Respiratory syncytial virus





### **RESPIRATORY SYNCYTIAL VIRUS (RSV) – MISSOURI**

- RSV is a **common respiratory virus that usually** causes mild, cold-like symptoms.
  - Most people recover in a week or two, but RSV can be serious, especially for infants and older adults.
- **RSV** is not a reportable disease and therefore we do not have Eastern Jackson County trends.
- **RSV** surveillance occurs in Missouri through select laboratories. The reported cases in Missouri are higher this year than in 2021.
  - 2021 Peak Weekly Cases: 157
  - 2022 Peak Weekly Cases: 602



